

## **ACCESSORY - UNIVERSAL SOLAR PANEL**

CATALOG NO. F-SLR

## USE THIS MANUAL FOR PART #'s: F-RNGR2 / F-ADMRL / F-PPXRD-NA / F-SCTXL / F-MTY400 / F-MTY600 / F-VGRPL / F-REVXL / F-REVXL-DD / F-006SLE / F-005SLU / F-PEZPL2 / F-194PHBL-NA

## MANDATORY

LEAVE THIS MANUAL WITH OWNER

Read and follow all instructions. Function can only be ensured if the Solar Panel is installed and operated according to these instructions.

## FOR SAFETY REASONS

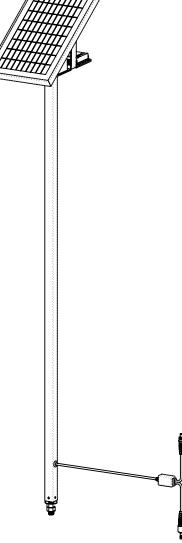
- **NEVER** swim alone
- **NEVER** use the lift with a dry pool
- NEVER apply direct water pressure to the electronics
- NEVER permit children to play on or around the lift
- **DO NOT** allow children to use the lift without adult supervision

## **READ CAREFULLY**

Check entire box and all packing materials for parts. Before beginning assembly, read the instructions and identify parts using the figures and parts listed in this document.

It is critical that all parts be carefully inspected prior to installation. If any damage occurred in transit, Aqua Creek Products, LLC must be notified within three days of receipt of unit.

Proper installation cannot be overstressed, as an improper installation voids Aqua Creek's warranty and may affect the safety of the user.



## Aqua Creek Products, LLC

9889 Garrymore Lane Missoula, MT 59808 Toll Free: (888) 687-3552 Local/Intnl: (406) 549-0769 www.aquacreek.com



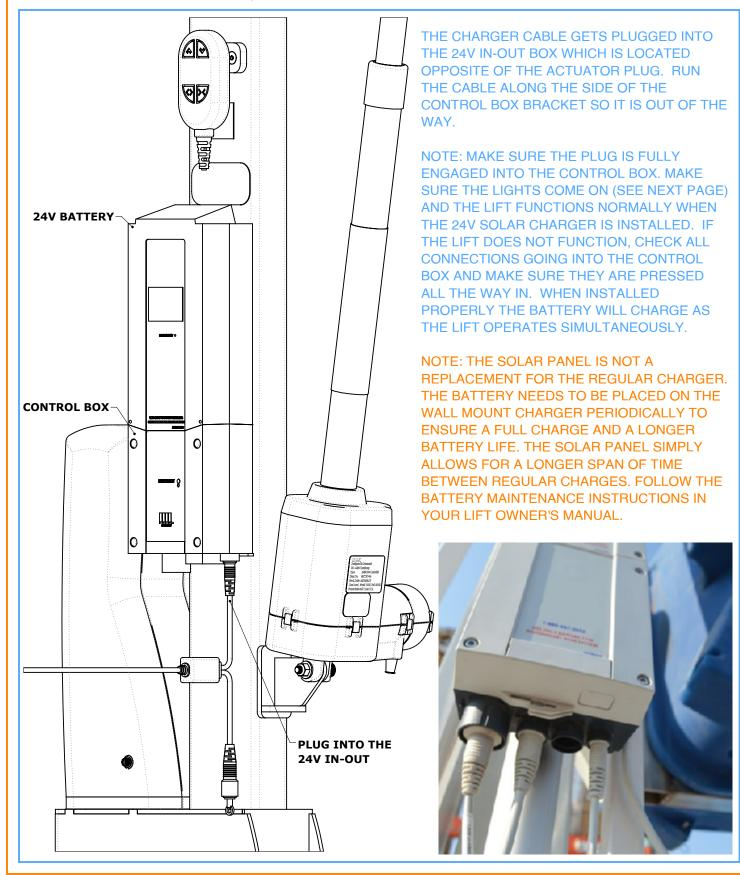
Leaders in Recreation, Fitness and Ability

# **PRODUCT ORDER FORM**

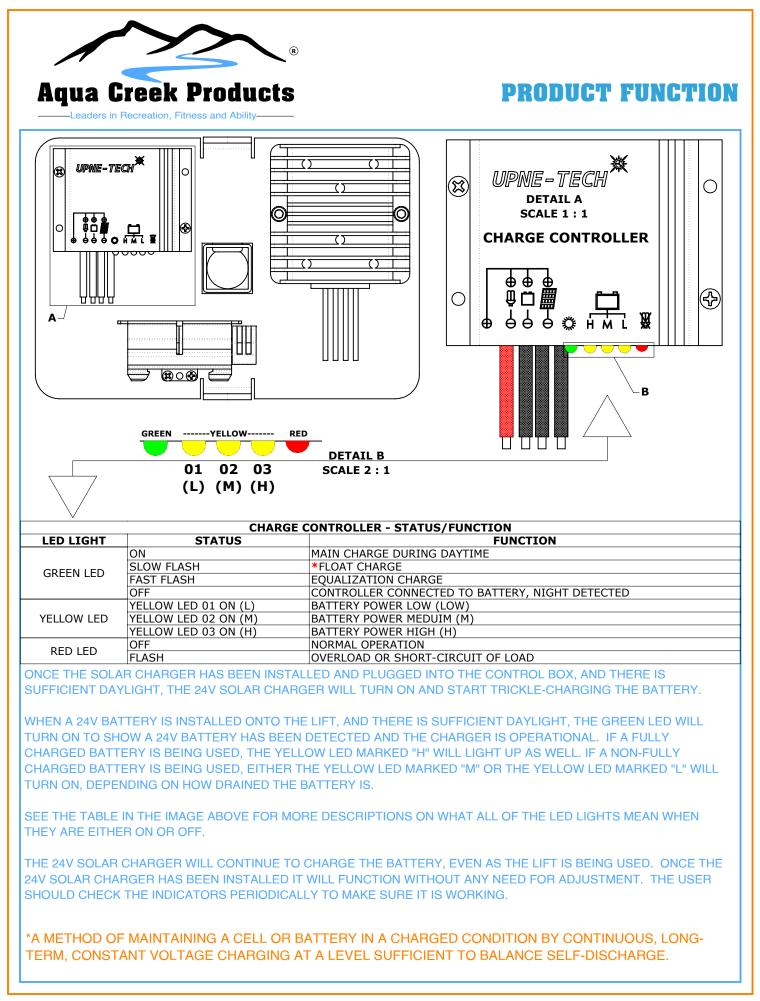
ACCESSORY - UNIVERSAL SOLAR PANEL - INV03224 PART NO. QTY. REV. DESCRIPTION REPLACEMENT F					
_	-			REPLACEMENT PARTS	
INV03223	1	P1	WELDMENT - SOLARMADE PANEL BRACKET		
INV01674	1	P1	SOLAR CHARGER - CONTROLLER		
INV03252	1	P1	DC WATERPROOF STEP UP CONVERTER		
INV00219	1	P1	SOLAR CHARGER - WAGO 3 LEVER CONNECTOR		
INV00218	4	P1	SOLAR CHARGER - WAGO 2 LEVER CONNECTOR		
INV00220	1	P1	SOLAR CHARGER - WAGO CONNECTOR HOUSING		
INV01154	1	P1	CABLE - SOLAR CHARGER - W/FUSE		
INV00103	1	P1	PLUG - DC PORT DUMMY - (LINAK)		
INV00610	1	P1	GROMMET - 1/2 ID x 5/8 OD		
INV03221	1	P1	SOLARMADE 10W 12V PANEL		
INV03271	2	P1	L-BRACKETS, PLASTIC, WHITE		
INV00724	2	P1	NH - 1/2"-13 HEX NUT		
INV01169	1	P1	WF - 1/2" FLAT WASHER		
INV00741	4	P1	NN - #4-40 NYLOCK NUT		
INV00367	4	P1	BOLT - FH - #4-40 x 1/2 - PHILLIPS		
INV00736	6	P1	NN - #10-24 NYLOCK NUT		
INV03283	6	P1	BSH - #10-24x1/2" SOCKET HEAD BOLT		
INV01879	1	P1	LASER/WJ - MIGHTY SOLAR BRACKET		
INV01170	4	P1	WF - 1/4" FLAT WASHER		
INV00735	2	P1	NN - 1/4"-20 NYLOCK NUT		
INV01878	2	P1	BB - 1/4"-20X5" BUTTON HEAD BOLT		
INV00348	2	P1	BB - 1/4"-20X3" BUTTON HEAD BOLT		

For Service and/or replacement parts, contact Aqua Creek Products, LLC. Toll Free: (888) 687-3552 Local/Intnl: (406) 549-0769 www.AquaCreek.com





10/17/2023 1:14:41 PM PAGE - 3





# LINAK BATTERY MAINTENANCE

-----Leaders in Recreation, Fitness and Ability-----

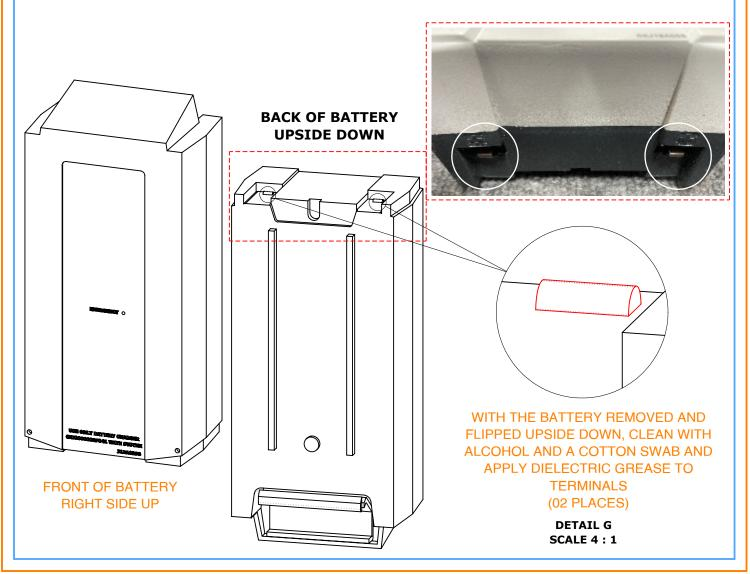
DO NOT EXPOSE THE BATTERY TO FREEZING TEMPERATURES.

DO NOT EXPOSE THE BATTERY TO PROLONGED PERIODS OF EXTREME HEAT OR SEVERE COLD TEMPERATURES.

DO NOT EXPOSE THE BATTERY TO LONG PERIODS OF DIRECT SUNLIGHT. HEAT WILL SHORTEN YOUR BATTERY LIFE. OPTIMUM OPERATING TEMPERATURE IS BELOW 20 DEGREES CELSIUS (68 DEGREES F.) AQUA CREEK RECOMMENDS A BATTERY COVER BE USED WITH SOLAR CHARGERS SINCE THE BATTERY IS LEFT ON THE LIFT FOR EXTENDED PERIODS OF TIME.

**NEVER** DROP OR BUMP THE BATTERY PACK. THIS MAY RESULT IN LOOSE OR DAMAGED INTERNAL CONNECTIONS, AND MAY DAMAGE THE BATTERY TERMINALS.

KEEP BATTERY TERMINALS CLEAN AND FREE FROM DIRT AND CORROSION TO ENSURE GOOD CONTACT. THE TERMINALS MAY BE CLEANED USING ALCOHOL AND A COTTON SWAB. CLEAN OFF ANY CORROSION OR DISCOLORATION OF THE BATTERY CONTACTS WITH A SCOTCH-BRITE<sup>™</sup> PAD AND THEN APPLY DIELECTRIC GREASE (SUPPLIED WITH LIFT) AS SHOWN IN THE FIGURE BELOW.





#### LIFT INSTALLATIONS:

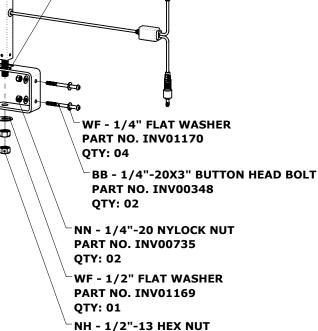


SPA LIFT ELITE - F-006SLE SPA LIFT ULTRA - F-005SLU POWER EZ 2 - F-PEZPL2 SUPER POWER EZ - F-194PHBL-NA

TO INSTALL THE 24V SOLAR PANEL, USE THE MOUNTING BRACKET (INV01879) AND THE (02) TWO 3" BUTTON HEAD BOLTS, FLAT WASHERS, AND LOCK NUTS. PASS THE BOLTS THROUGH THE BRACKET AND TO THE OPPOSITE SIDE OF THE MAIN FRAME TUBE.

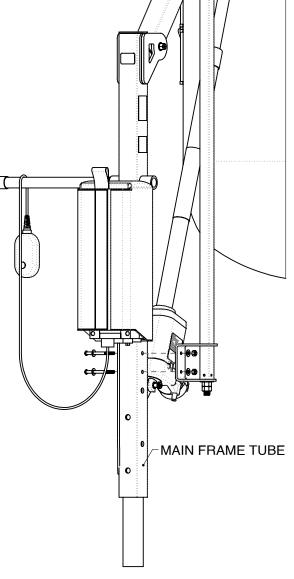


SOLAR PANEL ASSEMBLY



PART NO. INV00724

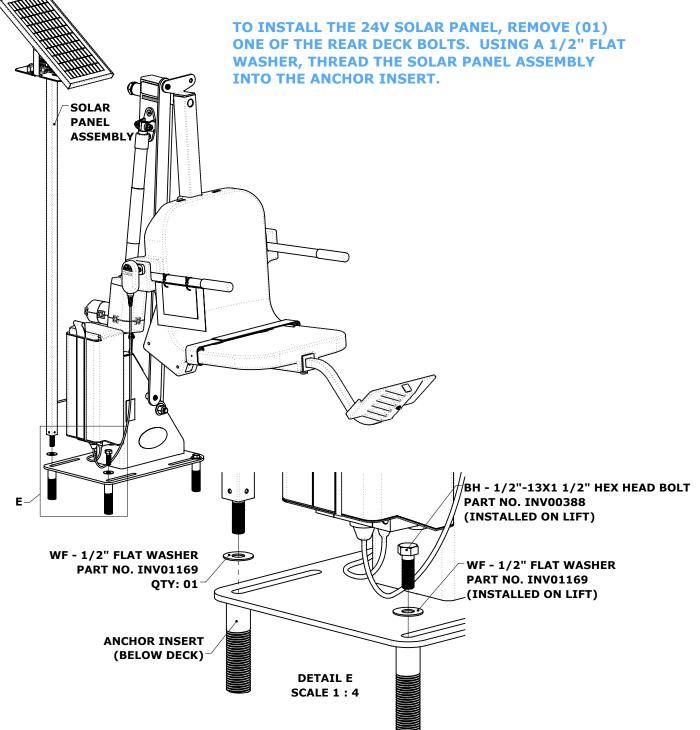
QTY: 02

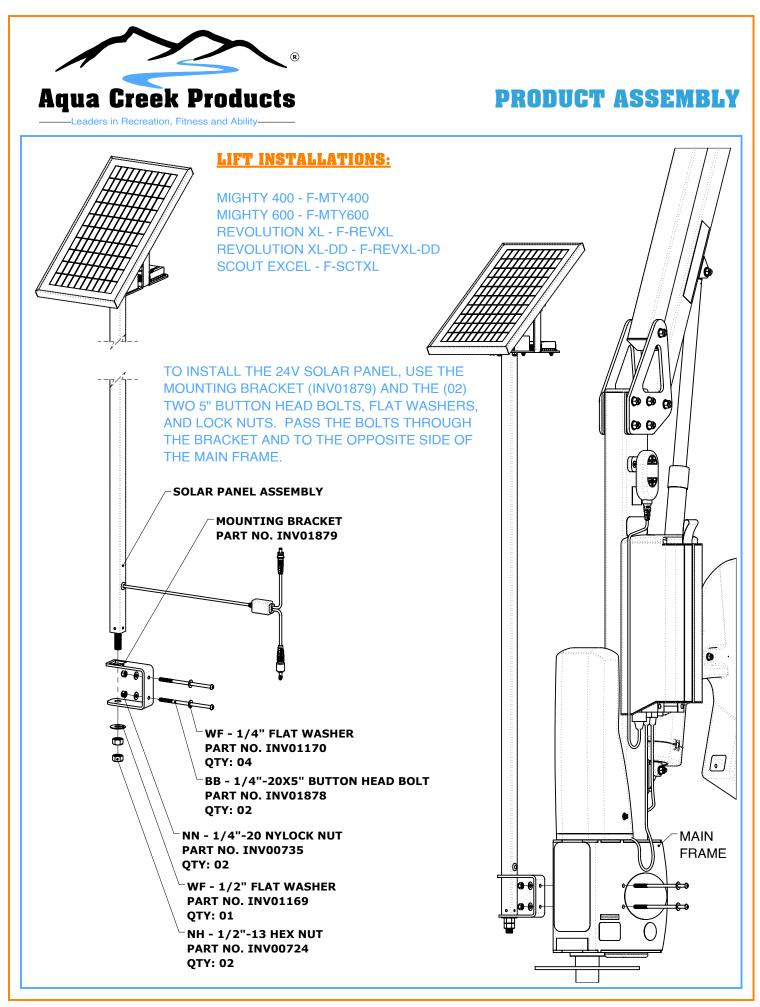




#### **LIFT INSTALLATIONS:**

RANGER 2 - F-RNGR2 ADMIRAL F-ADMRL AMBASSADOR - F-PPXRD-NA







# **LIFT INSTALLATIONS: MIGHTY VOYAGER - F-VGRPL** TO INSTALL THE 24V SOLAR PANEL, USE A 1/2" FLAT WASHER, THREAD THE SOLAR PANEL ASSEMBLY INTO THE BACK OF THE MAIN FRAME TOP PLATE. $\bigcirc$ $(\mathcal{O})$ SOLAR PANEL ASSEMBLY<sup>-</sup> WF - 1/2" FLAT WASHER PART NO. INV01169 QTY: 01 ding Cic MAIN FRAME TOP PLATE DETAIL F SCALE 1 : 1

10/17/2023 1:14:41 PM PAGE - 9



-Leaders in Recreation, Fitness and Ability-

# **PRODUCT ASSEMBLY**

## **ACCESSORY - UNIVERSAL SOLAR PANEL - INVO3224**

PART NO.	QTY.	REV.	DESCRIPTION	
INV03106	1	P2	SOLAR ANGLE BRACKET ADAPTER	

**LIFT INSTALLATIONS:** TO INSTALL THE SOLAR ANGLE BRACKET **\*FOR LIFTS MANUFACTURED** ADAPTER, USE THE EXISTING HARDWARE PRIOR TO MAY 2023 ONLY. FROM THE LIFTING ARM ASSEMBLY BRACKET **\*AVAILABLE UPON REOUEST.** (INV00411 X2, AND INV01174 X2). THE SOLAR ANGLE BRACKET ADAPTER MAY BE SCOUT 2 - F-802SC2 MOUNTED TO EITHER SIDE OF THE LIFT'S MAST ASSEMBLY. SCOUT EXCEL - F-SCTXL **REVOLUTION - F-702RLNA REVOLUTION XL - F-REVXL REVOLUTION DD - F-702RLNA-DD REVOLUTION XL-DD - F-REVXL-DD** SOLAR ANGLE BRACKET ADAPTER PART NO. INV03106 OTY: 01 BH - 3/8"-16X3 1/2" HEX HEAD BOLT PART NO. INV00411-WF - 3/8" FLAT WASHER MAST ASSEMBLY PART NO. INV01174 SOLAR PANEL ASSEMBLY NH - 1/2"-13 HEX NUT PART NO. INV00724 QTY: 02



# **LIMITED ONE (1) YEAR WARRANTY**

-Leaders in Recreation, Fitness and Ability-

Aqua Creek Products, LLC (a.k.a. Aqua Creek) warrants to the original end user purchaser that products manufactured by Aqua Creek, when properly installed in accordance with assembly and installation instructions and properly used and maintained, shall be free from defects in material and workmanship for a period of one (1) year from the date of original purchase, provided that Aqua Creek receives prompt notice in writing of any defect or failure and satisfactory proof thereof, with the following exceptions:

#### **Exceptions:**

- This warranty specifically excludes reimbursement for labor to remove, repair, or install the product and any freight charges.
- This warranty does not cover any damages due to accident, force majeure, act of nature, misuse, abuse, negligence or failure to properly maintain any products, or normal wear and tear from day to day operations.
- In the event that any products are altered, repaired, or improperly installed by anyone without the prior written approval by Aqua Creek, all warranties are void.

To initiate a warranty claim, the owner of an Aqua Creek product must provide the place of purchase, in writing, with a full description of the product, its serial number, the dates of purchase and installation, and the exact nature of the defect. Within thirty (30) days after receipt of a written warranty claim by Aqua Creek, and barring any unforeseen delays, the place of purchase will be notified of Aqua Creek's decision regarding the claim. All warranty calculations are from date of original purchase at manufacturer's suggested retail price. Non-payment for product to Aqua Creek may void warranty.

If requested by Aqua Creek, any defective product must be returned, freight prepaid by customer, to Aqua Creek's designated factory location or duly appointed distributor for inspection and/or repair. Aqua Creek will, at its option, repair or replace the failed or defective item, and deliver the repaired product or replacement to the customer. All freight charges are the responsibility of the customer. Products returned to Aqua Creek for which Aqua Creek provides replacement under this limited warranty shall become the property of Aqua Creek. A new warranty period shall **NOT** be established for the repaired or replaced products. Such products shall remain under warranty only for the remainder of the original warranty period on the original products purchased.

This written limited warranty constitutes the final, complete and exclusive statement of warranty terms. No person or organization is authorized to make any other specific or implied warranties or representations on behalf of Aqua Creek.

THE WARRANTIES SET FORTH HEREIN ARE IN LIEU OF ALL OTHER WARRANTIES, EXPRESSED OR IMPLIED, WHICH ARE HEREBY DISCLAIMED AND EXCLUDED, INCLUDING WITHOUT LIMITATION ANY WARRANTY OF MERCHANTABILITY OR FITNESS FOR A PARTICULAR PURPOSE OR USE.

THE SOLE AND EXCLUSIVE REMEDIES FOR BREACH OF ANY AND ALL WARRANTIES WITH RESPECT TO THE PRODUCTS SHALL BE LIMITED TO REPAIR OR REPLACEMENT AT AQUA CREEK'S DESIGNATED FACTORY LOCATION, OR DULY APPOINTED DISTRIBUTOR, OR IN PLACE AT AQUA CREEK'S OPTION. IN NO EVENT SHALL AQUA CREEK'S LIABILITY EXCEED THE ENTIRE AMOUNT PAID TO AQUA CREEK BY THE ORIGINAL PURCHASER FOR THE FAILED OR DEFECTIVE PRODUCT.

IN NO EVENT SHALL AQUA CREEK PRODUCTS, LLC BE LIABLE FOR ANY INCIDENTAL, CONSEQUENTIAL, SPECIAL, INDIRECT, PUNITIVE OR EXEMPLARY DAMAGES OR LOST PROFITS FROM ANY BREACH OF THIS LIMITED WARRANTY OR OTHERWISE.