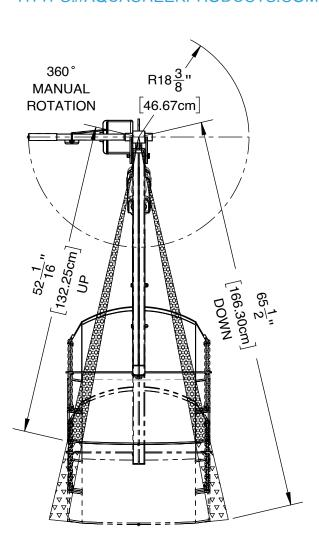
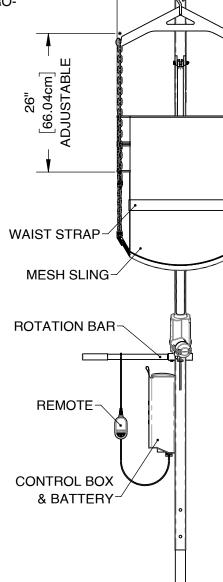
SCALE

FEATURES

♦ 300 LB. (136 KG.) WEIGHT CAPACITY ♦ SETBACK RANGE 20" TO 30" (50 - 76 cm) ◆ CLEARANCES VARY BY WALL HEIGHT & WIDTH WATER ♦ CLEARS WALLS UP TO 58" (147cm) ♦ 360 ROTATION ♦ ALL STAINLESS STEEL CONSTRUCTION ♦ DURABLE POWDER COAT FINISH ♦ FULLY ADJUSTABLE MESH SLING ♦ FIVE YEAR STRUCTURAL WARRANTY ♦ FIVE YEAR PRO-RATED ELECTRONICS WARRANTY

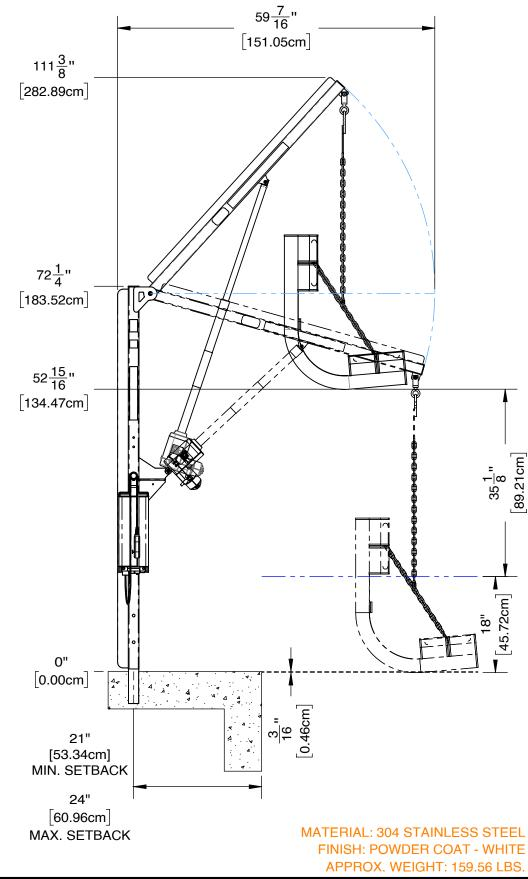
CLICK HERE TO VIEW THIS PRODUCT: HTTPS://AQUACREEKPRODUCTS.COM





60.36cm

SWIVEL₇



TOLERANCES

DIMENSIONS ARE IN INCHES UNLESS OTHERWISE SHOWN FRACTIONAL: ±1/16

BREAK & DEBURR ALL SHARP EDGES

SUPER POWER EZ

CATALOG NO. F-194PHBL-NA PART NO. INV01427 WEIGHT CAPACITY: 300lbs. [136.07kg.]

9889 GARRYMORE LANE MISSOULA, MT 59808 (406) 549-0769 FAX (406) 549-2602 www.AquaCreek.com

© 2021 AQUA CREEK PRODUCTS. ALL RIGHTS RESERVED

THIS DRAWING AND ALL INFORMATION CONTAINED HEREIN IS THE SOLE PROPERTY OF AQUA CREEK PRODUCTS LLC. ANY REPRODUCTION IN PART OR AS A WHOLE WITHOUT WRITTEN PERMISSION FROM AQUA CREEK IS PROHIBITED.

*SPECIFICATIONS ARE SUBJECT TO CHANGE WITHOUT NOTICE

REVISIONS			
REV.	DESCRIPTION	DATE	APPROVED
P2	CHANGED FROM ROUND TUBE TO SQUARE TUBE - ANCHOR DIA. CHANGE	7/22/2022	J.MAXWELL
3	SWAPPED ACTUATOR TO INV03072	9/12/2023	D.WILHM